# DAILY COTTON REPORT

31 Jul 2024

- COTTON
- COCUDAKL
- KAPAS

Kedia Stock & Commodities Research Pvt. Ltd.



Research Advisory | White Labelling | Digital Marketing

## DAILY COTTON UPDATE

31 Jul 2024

### **KEDIA** ADVISORY

#### **Cotton Complex**

Expiry	Open	High	Low	Close	% Change
30-Sep-24	56420.00	56920.00	56420.00	56670.00	-0.54
20-Aug-24	2,886.00	2,886.00	2,832.00	2,853.00	-0.49
20-Sep-24	3,028.00	3,044.00	3,011.00	3,035.00	0.00
20 Apr 25	1 580 50	1 597 00	1 542 00	1 592 00	-0.09
	30-Sep-24 20-Aug-24 20-Sep-24	30-Sep-24 56420.00   20-Aug-24 2,886.00   20-Sep-24 3,028.00	30-Sep-24 56420.00 56920.00   20-Aug-24 2,886.00 2,886.00   20-Sep-24 3,028.00 3,044.00	30-Sep-24   56420.00   56920.00   56420.00     20-Aug-24   2,886.00   2,886.00   2,832.00	30-Sep-24 56420.00 56920.00 56420.00 56670.00   20-Aug-24 2,886.00 2,886.00 2,832.00 2,853.00   20-Sep-24 3,028.00 3,044.00 3,011.00 3,035.00

#### International Rates

Commodity	Price	Open	High	Low	% Chg
US COTTON	69.33	69.41	69.53	69.24	-0.32
ZCE COTTON	14115.00	14140.00	14165.00	14050.00	-0.11
ZCE COTTON YARN	19850.00	19850.00	19850.00	19850.00	0.00
USDINR	83.81	83.81	83.79	83.80	-0.02


Cottoncandy settled down by -0.54% at 56,670 due to profit booking, though it had support from several factors. The area under cotton cultivation in Punjab, Haryana, and Rajasthan has significantly declined, with a total of 10.23 lakh hectares reported this year compared to last year's 16 lakh hectares. Punjab saw only 97,000 hectares under cotton, a stark contrast to the normal 7.58 lakh hectares in the 1980s and 1990s. Rajasthan's cotton area dropped from 8.35 lakh hectares last year to 4.75 lakh hectares this year, and Haryana's area decreased from 5.75 lakh hectares to 4.50 lakh hectares in 2024. Additionally, a delay in shipments from the US and Brazil has triggered demand for Indian cotton from mills in neighboring countries. Firm cottonseed prices have supported cotton prices, even as sowing for the Kharif 2024 season has started in Karnataka, Telangana, and Andhra Pradesh, with the onset of monsoon rains. It is expected that cotton acreage in Telangana will rise as some chili farmers may switch to cotton due to weak chili prices. For the 2024/25 U.S. cotton projections, higher beginning and ending stocks are expected compared to the previous month, with unchanged production, domestic use, and exports. The average upland farm price is forecasted to be 70 cents per pound, down 4 cents from the May forecast, leading to ending stocks being 400,000 bales higher at 4.1 million bales. Globally, the 2024/25 cotton balance sheet shows increased beginning stocks, production, and consumption, with world ending stocks projected to be 480,000 bales higher at 83.5 million bales. Technically, the market is under fresh selling, with a gain in open interest by 0.6% to settle at 168, while prices fell by 310 rupees. Cottoncandy has support at 56,420, and a break below this level could test 56,170. On the upside, resistance is expected at 56,920, with a move above potentially testing 57,170.

Disclaimer: http://bit.ly/2ziDavw



in @kediaadvisory







#### **Spot Rates**

Commodity	Location	Price	% Chg
29 mm Cotton	राजकोट	27,262.35	-0.13
29 mm Cotton	कादी	26,771.65	-0.89

#### **Open Interest Snapshot**

Commodity	Expiry	% Change	% Oi Change	Oi Status
COTTONCANDY	30-Sep-24	-0.54	0.60	Fresh Selling

#### **Technical Chart**



#### BUY COTTONCANDY SEP @ 56500 SL 56200 TGT 57000-57400. MCX

Trading Levels								
Expiry	Close	R2	R1	PP	S1	S2		
30-Sep-24	56670.00	57170.00	56920.00	56670.00	56420.00	56170.00		
			Expiry Close R2	Expiry Close R2 R1	Expiry Close R2 R1 PP	Expiry Close R2 R1 PP S1		





#### **Spot Rates**

Commodity	Location	Price	% Chg
Cotton Seed Oilcake	आकोला	2,957.00	0.4
Cotton Seed Oilcake	कादी	3,044.50	0.37

#### **Open Interest Snapshot**

Commodity	Expiry	% Change	% Oi Change	Oi Status
COCUDAKL	20-Aug-24	-0.49	-0.48	Long Liquidation
COCUDAKL	20-Sep-24	0.00	-1.21	Long Liquidation






BUY COCUDAKL AUG @ 2840 SL 2800 TGT 2890-2930. NCDEX

#### **Trading Levels**

Commodity	Expiry	Close	R2	R 1	PP	S1	S2
COCUDAKL	20-Aug-24	2,853.00	2911.00	2857.00	2857.00	2828.00	2803.00
COCUDAKL	20-Sep-24	3,035.00	3063.00	3030.00	3030.00	3016.00	2997.00

#### Disclaimer: http://bit.ly/2ziDavw







#### **Spot Rates**

Commodity	Location	Price	% Chg
Kapas	राजकोट	1,496.30	-0.34
Kapas	कादी	1,480.35	0.75

#### **Open Interest Snapshot**

Commodity	Expiry	% Change	% Oi Change	Oi Status
KAPAS	30-Apr-25	-0.09	-0.53	Long Liquidation






BUY KAPAS APR @ 1575 SL 1560 TGT 1595-1605. NCDEX

**Trading Levels** 

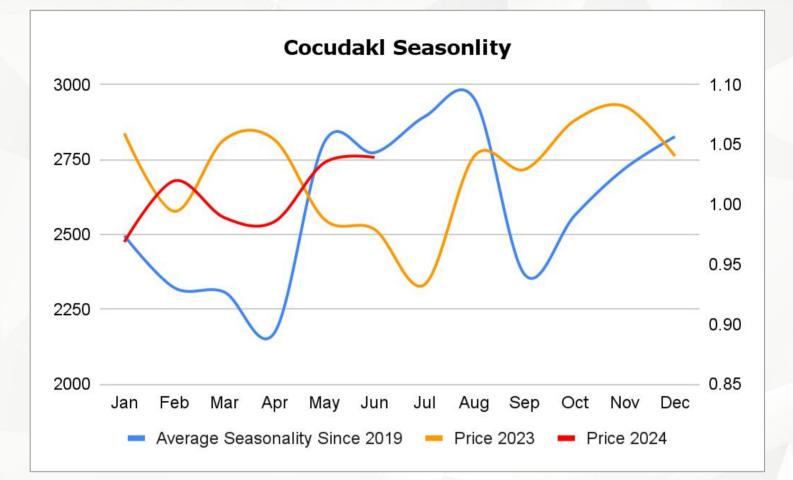
Commodity	Expiry	Close	R2	R1	РР	S1	S2
KAPAS	30-Apr-25	1,582.00	1601.00	1591.00	1577.00	1567.00	1553.00

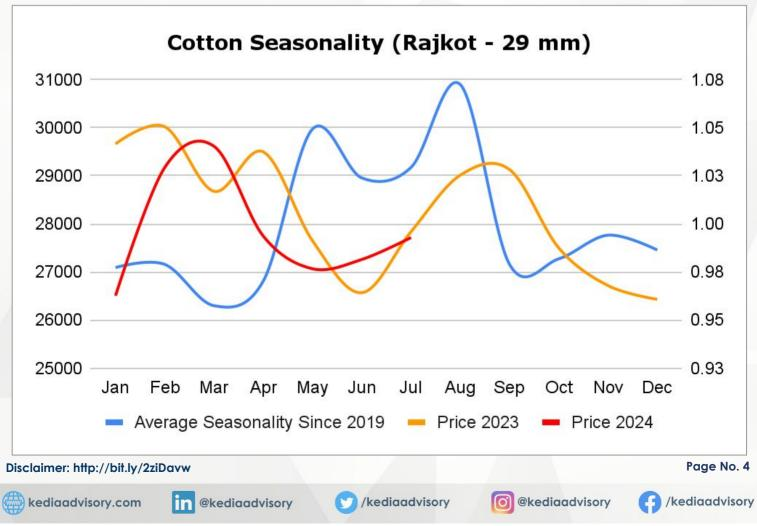




Seasonality 31 Jul 2024

## **KEDIA** ADVISORY







DISCLAIMER

This Report is prepared and distributed by Kedia Stocks & Commodities Research Pvt Ltd. Our SEBI REGISTRATION NUMBER - INH000006156. for information purposes only. The recommendations, if any, made herein are expressions of views and/or opinions and should not be deemed or construed to be neither advice for the purpose of purchase or sale through KSCRPL nor any solicitation or offering of any investment /trading opportunity. These information/opinions/ views are not meant to serve as a professional investment guide for the readers. No action is solicited based upon the information provided herein. Recipients of this Report should rely on information/data arising out of their own investigations. Readers are advised to seek independent professional advice and arrive at an informed trading/investment decision before executing any trades or making any investments. This Report has been prepared on the basis of publicly available information, internally developed data and other sources believed by KSCRPL to be reliable. KSCRPL or its directors, employees, affiliates or representatives do not assume any responsibility for or warrant the accuracy, completeness, adequacy and reliability of such information/opinions/ views. While due care has been taken to ensure that the disclosures and opinions given are fair and reasonable, none of the directors, employees, affiliates or representatives of KSCRPL shall be liable for any direct, indirect, special, incidental, consequential, punitive or exemplary damages, including lost profits arising in any way whatsoever from the information/opinions/views contained in this Report. The possession, circulation and/or distribution of this Report may be restricted or regulated in certain jurisdictions by appropriate laws. No action has been or will be taken by KSCRPL in any jurisdiction (other than India), where any action for such purpose (s) is required. Accordingly, this Report shall not be possessed, circulated and/ or distributed in any such country or jurisdiction unless such action is in compliance with all applicable laws and regulations of such country or jurisdiction. KSCRPL requires such a recipient to inform himself about and to observe any restrictions at his own expense, without any liability to KSCRPL. Any dispute arising out of this Report shall be subject to the exclusive jurisdiction of the Courts in India.

## KEDIA ADVISORY

### **KEDIA STOCKS & COMMODITIES RESEARCH PVT LTD**

Mumbai, India SEBI REGISTRATION NUMBER - INH000006156 For more details, please contact: +91 93234 06035 / 96195 51022 Email: info@kediaadvisory.com

Regd.Off.: 1, 2, 3 & 4, 1st Floor, Tulip Bldg, Flower Valley Complex, Khadakpada Circle, Kalyan-(W), Mumbai-421301